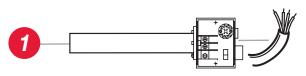
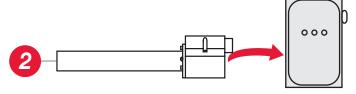




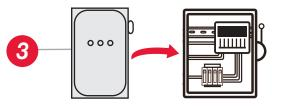
INSTALLATION



MOUNT AND WIRE HEATER



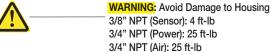
WIRE HEATER TO CONTROL (G, H1, H2) and (S1, S2)



WIRE CONTROL TO MAIN POWER (L1, L2, GND)


For detailed instructions use the QR code below to download the product manual



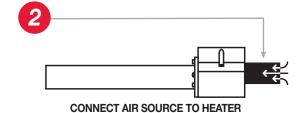


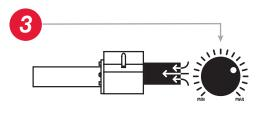
(Excessive force will crack housing and void warranty)

START-UP

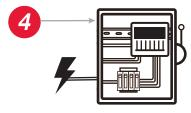


REFERENCE PERFORMANCE CURVES



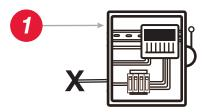


TURN ON AIR

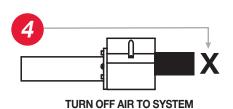


ENERGIZE MAIN POWER LINE

SHUT-DOWN



TURN OFF MAIN POWER



CONTINUE AIR FLOW

MANUAL

DOWNLOAD